



# Retail Sparkler Sales Permit Application Process

#### STEP 1:

You are in the **step-by-step instructions** for completing an application for a Retail Sparkler Sales Permit. **First-time users** will need to create an account and upload their application and plans through the Contractor Portal. The Office of the Fire Marshal utilizes the software platform *MobileEyes* for all services we provide, to include applying for Retail Sparkler Sales permits in the "Contractor Permit Portal" area. It is recommended that you either print these instructions or toggle back-and-forth between the Permit pages to follow these instructions for successful submittal. The actual Permit Application document will be on the last page of this step-by-step instructions document and will need to be saved to a file so that it can be submitted as an attachment through the Contractor Permit Portal. All payments will be made in a separate online secured Orange County Government Payment Portal. To locate the *Fire Rescue Fee Pages* or the *Online Payment Portal Information*, please click on the associated hyperlink located in the Document Library Box on the left side of your computer screen in the *Contractor Permit Portal* area. If at any time you encounter difficulties, please call (407) 836-0004 and ask to speak with a Permit Analyst to assist you with the application process.

#### STEP 2:

First-time users can create an account for a Retail Sparkler Sales Permit by selecting or typing the link found below into your internet browser:

http://www.mobile-eyes.com/PA\_index.asp





## STEP 3:

You must select Orange County Fire Rescue in the City/Dept: drop down box.



## **STEP 4:**

Click on the green box "Apply for a Permit".

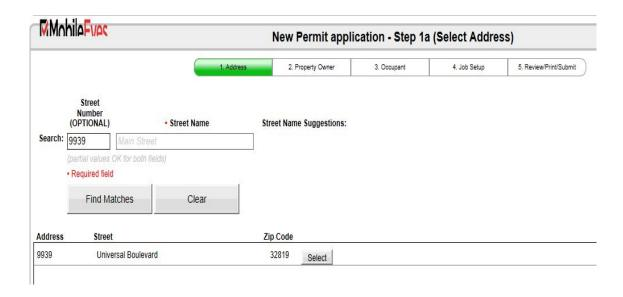






#### STEP 5:

If you know that actual address of the sales location, enter it in the Street Number and Street Name box and click "Find Matches". If you only know the Street Name of the sales location, enter it and select "Find Matches" and select the correct address of the sales location. If unknown, contact the location for the correct address before continuing further. Ignore the Step 1a and subsequent steps on the computer screen headings to the instructions provided here.



## STEP 6:

Verify that the Business Name and Address are correct! Ignore First Name and Last Name and all other information displayed and simply click "Save & Continue".

MohileFves		New Permit application - Step 2 (Property Owner)					
		1. Address 2. Property Owner	3. Occupant	4. Job Setup	5. Review/Print/Submi		
First Name:							
Last Name:							
Business Name:	Rosen Shingle Creek	(if property owner is a business).					
Phone:	866-996-9939						
Phone (After Hours):							
Cell Phone:							
Fax:							
Address:	9939 Universal Blvd						
Suite:		Do not include "Suite" or "Ste"					
City:	Orlando						
State:	FL (Florida)	~					
Zip Code:	32819						
Email:	N/A@na.com						
	Field is required						
	Save & Continue	I want to try and find an existing address	Main Menu				

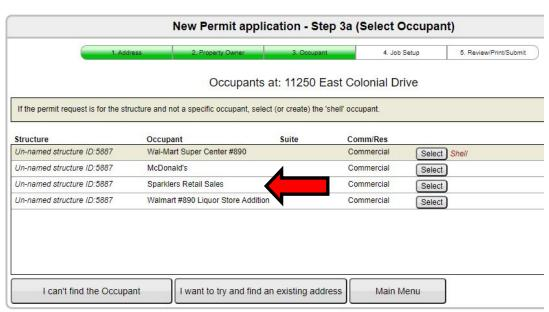




## **STEP 7:**

Under "Occupant", Select Sparklers Retail Sales and click the "Select" box to the right on the same line.

Please be sure to select from the **EXISTING** Occupant List if applicable. If you **cannot find** the Occupant click on "I can't find the Occupant" to add <u>Sparklers</u> Retail <u>Sales</u> as a new Occupant.



Once the New Occupant is added Click "Save & Continue"

	1. Address	2. Property Owner	3. Occupant	4. Job Setup	5. Review/Print/Subm
• Building	g: Un-named struc	ture			
Permit for Bldg. Shell	?: Building Sh	ell is a special 'occupant' that	represents the entire stru	cture.	
Occupant Vacant	?: If the occup	ant is currently vacant check	this box.		
Occupant Name	Sparklers Ret	ail Sales	Use 'Unknown'		
		50			
Suite	e:	Do n	ot include "Suite" or "Ste"		
ommercial/Residentia	I: Commercial	~			
	The second secon	d			





#### **STEP 8:**

A pop-up box will appear "Current or Not" with the Occupant you selected in black bold print with "... still occupy this space/suite?" Select "YES" if the Occupant "Sparklers Retail Sales" is correctly listed.



#### STEP 9:

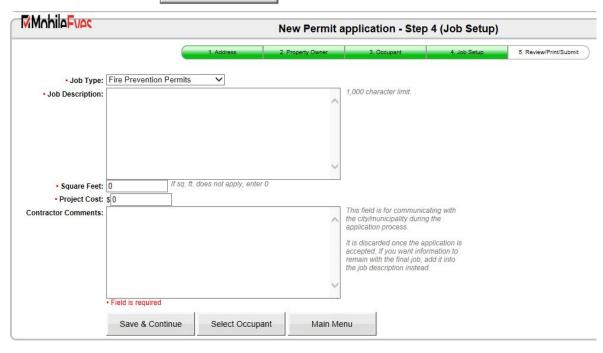
"Job Type": Select: Fire Prevention Permits in the dropdown box.

• (Ignore Options: New Construction and Interior Alteration).

"Job Description": Enter the Vendor Name and the Sale Dates with the appropriate contact name, contact number and contact email within the box.

Under Square feet and Project Cost put "0" (zero)

Select "Save and Continue" Save & Continue







## **STEP 10:**

The actual application is on the next page, which must be completed in its entirety.

#### The following documents MUST BE UPLOADED:

- 1. Completed Application
- 2. Payment Confirmation Email
- 3. Complete copy of the Florida State Fire Marshal's List of Approved Pyrotechnic-Sparklers, with items to be sold at the location identified by <a href="https://example.com/HIGHLIGHTING">HIGHLIGHTING</a> and <a href="https://example.com/INITIALING">INITIALING</a> the pyrotechnic-sparklers sales articles offered for sale. (Failure to submit will result in <a href="https://example.com/DENIAL">DENIAL</a>)
- 4. The vendor/applicant shall submit complete design documents for review and approval by Orange County Building Department and Orange County Fire Rescue Department prior to any pyrotechnic-sparklers retail sales approval is given for any permanent structure.
- 5. The vendor/applicant shall obtain an Orange County Use Permit and a Certificate of Occupancy from Orange County Building Department prior to conducting pyrotechnic-sparklers retail sales in a permanent structure.
- 6. The vendor/applicant shall submit written documentation of approval from Orange County Zoning Department to conduct pyrotechnic-sparklers retail sales in a permanent or temporary structure.
- 7. The vendor/applicant shall provide proof of annual registration with the State Fire Marshal's Office.
- 8. The vendor/applicant shall affirm that ONLY pyrotechnic-sparklers sales articles that are identified on the attached approved Division of State Fire Marshal's List of Approved Sparklers will be sold under the authority of this permit.
- 9. The vendor/applicant shall provide a copy of the purchase invoice from the manufacturer, distributor, or wholesaler. Said invoice must identify the specific items covered by the invoice.
- 10. This permit must accompany the application for Orange County Occupational License for pyrotechnic-sparklers sales.

	Browse.		
	B File over 2GB? Try comp	ress.smailpdf.com	
aded files-			
			9
nplete set of plans	is required for subm	ittal.	3
		ittal.	
ast one attachment	required.	1000013	
ast one attachment		1000013	
ast one attachment	required.	1000013	
east one attachment Your application is saved.	required. Click Main Menu if you do r	ot want to submit it yet.	

If you have any questions, please call (407) 836-0004 and ask to speak to a Permit Analyst for assistant.



#### **Orange County Fire Rescue Department**

Office of the Fire Marshal - 7079 University Blvd. Winter Park, FL 32792 Phone: 407-836-0004 - Fax: 407-836-8310



## Pyrotechnics - Sparklers Retail Sales Conditions of Permit:

- 1. The vendor/applicant shall submit complete design documents for review and approval by Orange County Building Department and Orange County Fire Rescue Department prior to any pyrotechnic-sparklers retail sales approval is given for any permanent structure.
- 2. The vendor/applicant shall obtain an Orange County Use Permit and a Certificate of Occupancy from Orange County Building Department prior to conducting pyrotechnic-sparklers retail sales in a permanent structure.
- 3. The vendor/applicant shall submit written documentation of approval from Orange County Zoning Department to conduct pyrotechnic-sparklers retail sales in a permanent or temporary structure.
- 4. The vendor/applicant shall have a site inspection and product inspection approved by Orange County Fire Rescue Department prior to conducting pyrotechnic-sparklers retail sales in a permanent or temporary structure.
- 5. The vendor/applicant shall provide proof of annual registration with the State Fire Marshal's Office.
- 6. The vendor/applicant must upload a copy of the Florida State Fire Marshal's List of Approved Pyrotechnic-Sparklers, with items to be sold at the location identified by <u>HIGHLIGHTING</u> and <u>INITIALING</u> the pyrotechnic-sparklers sales articles offered for sale.
- 7. The vendor/applicant shall affirm that <u>ONLY</u> pyrotechnic-sparklers sales articles that are identified on the attached approved Division of State Fire Marshal's List of Approved Sparklers will be sold under the authority of this permit.
- 8. The vendor/applicant shall provide a copy of the purchase invoice from the manufacturer, distributor, or wholesaler. Said invoice must identify the specific items covered by the invoice.
- 9. This permit must accompany the application for Orange County Occupational License for pyrotechnic-sparklers sales.
- 10. The vendor/applicant understands that misrepresentation in/or of supporting documentation for this permit is a violation of Section 837.06 Florida Statues.
- 11. The vendor/applicant understands that transportation and storage of pyrotechnic-sparklers products must be in accordance with Florida Statute 791, applicable codes, and standards.
- 12. The vendor/applicant shall comply with all applicable requirements of the Florida Statute 791, the Florida Building Code, the Florida Fire Prevention Code, and all other applicable codes and standards including:
  - FIRE EXTINGUISHERS: At least one (1) fire extinguisher with a minimum classification of 4A for each 1000 square feet. (FFPC 16-10.5.2; NFPA 10 3-1)
  - NO SMOKING: No person may smoke or carry any lighted pipe, cigar, cigarette, tobacco, or any smoking substance in any form within 50 feet of an area or tent used for pyrotechnic-sparklers sales. "NO SMOKING" signs shall be posted at all times when sparklers are present. (FFPC 16-10.8.1)
  - ALL LIGHTING AND ELECTRICAL WIRING: Shall be installed and maintained in accordance with the National Electrical Code and the Florida Fire Prevention Code. (FFPC 16-10.8.2; 16-10.8.3; and 16-10.8.4.)
  - OPEN FLAMES PROHIBITED: No fire or open flame device is permitted for heating, lighting or other purpose within 50 feet of pyrotechnic-sparklers sales area. This section prohibits the ignition of sparklers at the sales site. (FFPC 16-10.8.1)
  - WASTE MATERIALS: Waste paper, broken items, wood or other combustible materials shall be removed from the area at least daily. (FFPC 16-10.7)



#### **Orange County Fire Rescue Department**

Office of the Fire Marshal – 7079 University Blvd. Winter Park, FL 32792 Phone: 407-836-0004 - Fax: 407-836-8310



## Pyrotechnics - Sparklers Retail Sales Permit Application

(Permit Fee Of \$106.00 Is Not Refundable)

Applications must be submitted 21 days prior to the sales starting date or an Expedited Plans Review fee of \$261.00 will be charged.

Date:					Dept. Permit #:	
						(Fire Dept. Use Only)
As noted by my signature below, I a pyrotechnics – sparklers in uninco				pplyin	g for a permit	to lawfully sell retail
	F	Required I	nformation	)		
Non-Seasonal Retail Sales (Continuous)	)		Seasonal Ret	ail Sales	<b>,</b>	
☐ Sales/Storage is within a Permanent S	tructure		Sales/Storage	e is with	in a Temporary	Structure
Sales Starting Date:		Sa	les Ending Da	ıte:		
		Vendor In	formation			
Vendor Name:						
Vendor's Sales Location Address:						
Nearest Cross Street to Address:					<b>,</b>	
City:	State:				Zip:	
Phone:			Fax:			
		Supplier l	nformation			
Suppliers' Owner/Agent Name:						
Business Address:					1	
City:	State:				Zip:	
Phone:			Fax:			
			Signature			
I hereby swear, under oath, that all do	uments s	submitted by	me in conne	ction wit	th this permit ar	e genuine and truthful.
Applicant Signature:						1
Sworn to and Subscribed Before Me This	š:	(I	Day)		(Month)	(Year)
Notary Public Signature:						
My Commission Expires:						

Permit Is Issued Pursuant To Orange County Code 25-110 and Orange County Ordinance 86-16.

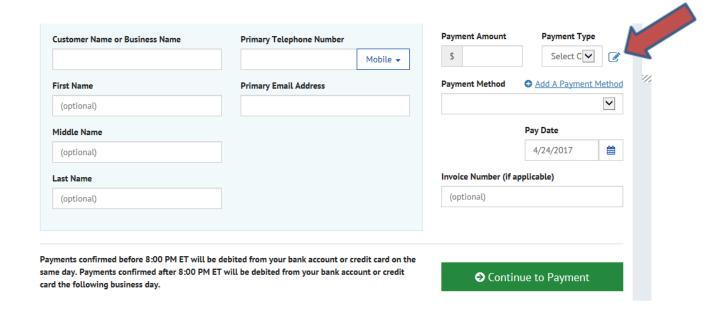
Office of the Fire Marshal				
Permit Approved By:	Date			
Site/ Product Inspected By:	Date			



#### **E-Bill Express from Orange County Fire Rescue!**

Below is the website for our new Payment Portal for all payments. Please submit the **email confirmation** (example attached) of payment along with your permit application.

Next to the Payment Type click on the symbol with the box and pencil to add your Sales Location and Dates.



For your convenience you can make your secure payment

ONLINE using a credit card or funds withdrawn directly

from your bank account (ACH).



https://www.e-billexpress.com/ebpp/OCFRDBillPay/

From:

OFMPermits@ocfl.net

Sent:

Friday, June 02, 2017 1:00 PM

To:

OFMPermits@ocfl.net

Subject:

Your one-time Payment to Orange County Fire Rescue Department has been initiated

From: E-BillExpress@E-Billexpress.com Date: June 2, 2017 at 9:42:25 AM EDT

To: OFMPermits@ocfl.net

Subject: Your one-time Payment to Orange County Fire Rescue Department has been initiated



#### Your One-time Payment to Orange County Fire Rescue Department is being processed.

Customer Name or Business Name:

**Orange County** 

BCC

Account Name:

Orange County

BCC

Payment Account:

Visa \*\*\*\*1234

Payment Amount:

\$80.00

Total Amount:

\$80.00

Creation Date:

Friday, June 02, 2017

Payment Date:

Friday, June 02, 2017

1 Item paid with this One-time Payment

Confirmation #	Customer Name or Business Name	Payment Amount	Payment Type	Additional Information
3008121234	Orange County BCC	\$80.00	01 - Permitting	Sale Location and
Min			(OFM)	Dates

Please DO NOT reply to this email. This email message was sent from a notification address that cannot accept incoming email.

To contact us, click here and review the Contact Us section on our web site.